

TUSCUMBIA CITY

SCHOOL SYSTEM SNAPSHOT: 2020 EDITION* 303 N. Common Street E. | Tuscumbia, AL 35674 | (256) 389-2900

Superintendent

Darryl Aikerson

Board Members

Dr. Troy Youngblood, Stephen W. Finch, Leigh Anne West, Hilard E. Whitlock, III, Frederick Williams

By the Numbers

	Schools ¹	. 6
1	Students/ADM ²	. 1,474
×	Free & Reduced Lunch	49%
	Community Eligibility Program	35%
	Number of Route Buses ³ State-Funded Buses ⁴	=
	Students Bused	
Å	Full-Time Employees Teachers	
	Principals/ Assistant Principals	6
	Counselors	5
	Librarians	4
	Other Certified Employees	. 6
	Support Personnel	57

¹ Schools with enrollment, including Alternative and Career Technical Education



\$995,251

Cost of One Month's Operation ⁵

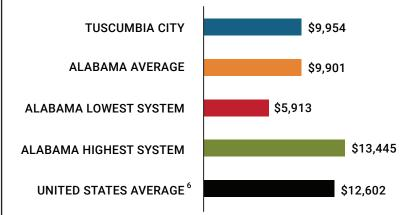


4.01

Number of Months Reserve Balance

Compare Your School System

Total Per-Pupil Expenditures (PPE)



Tuscumbia City

Per Pupil Expenditures

Federal PPE Rank 83
State PPE Rank 100

Local PPE Rank _____28



Per Pupil Expenditures among 137 systems

OVERALL SYSTEM RANK 56

 $^{^{\}rm 2}$ Average Daily Membership

 $^{^{\}rm 3}$ Data collected in FY16 and used for FY18 funding

 $^{^{\}rm 4}$ Percent of school system bus fleet renewal eligible for state funding

 $^{^{\}rm 5}$ Calculation excludes Transportation Fleet Renewal and Public School Fund Capital Outlay

 $^{^{\}rm 6}$ 2017-2018 NEA Rankings of the States

School System Revenue

How was your school system funded?1

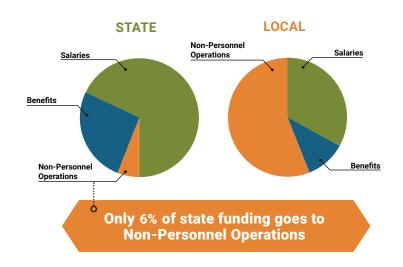


School System Spending

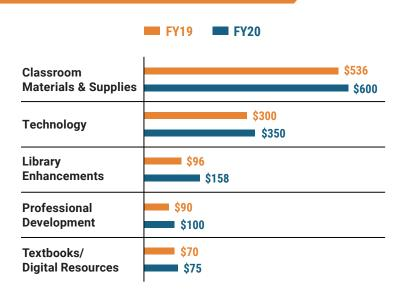
How did your school system spend state & local dollars?

	STATE SPENDING ^{2,3}	LOCAL SPENDING ²
Salaries	\$6,089,921	\$1,225,588
Benefits	\$2,346,797	\$427,657
Non-Personnel Operations	\$582,968	\$2,078,138
TOTAL	\$9,019,686	\$3,731,382

Revenues and expenditures may contain nominal variances



Instructional Support



Educational Advancement & Technology Fund



⁴These one-time supplemental funds may be used for repairs and deferred maintenance, classroom instructional supplies, insurance for facilities, transportation, technology and school safety measures.

System Debt

TOTAL DEBT⁵ **DEBT PER STUDENT** \$8,613,716 \$5,844

⁵The debt totals in system audit reports may differ due to audit adjustments



Sally Smith, J.D. **Executive Director**

Lissa Tucker, J.D. Director of Government Relations 43 South Jackson Street Montgomery, Alabama 36104

1-800-562-0601 | AlabamaSchoolBoards.org



² Does not include debt service or capital outlay

³ Includes 10-mill match